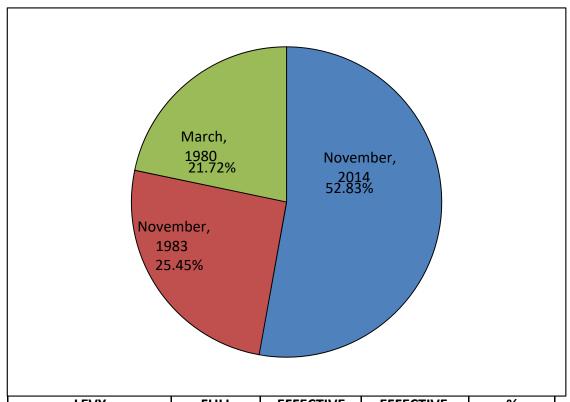
### Pioneer CTC

Assessed Tax Valuation for Tax Year 2023 Collectable 2024

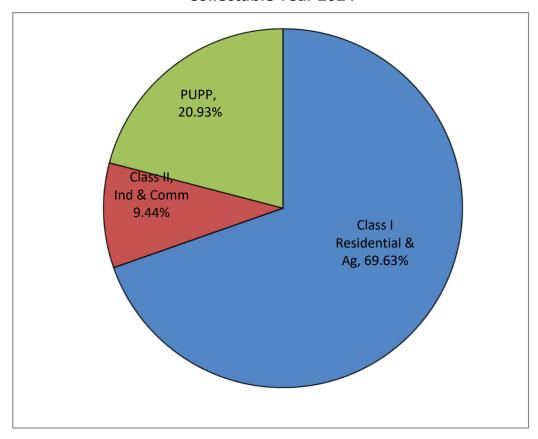
**Gavyn Bazley, Treasurer** 

# PCTC EFFECTIVE TAX RATES BY LEVY TAX YEAR 2023 COLLECTABLE 2024



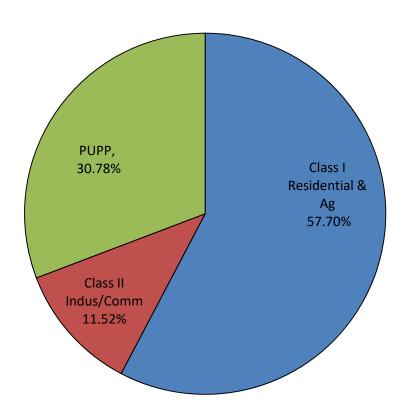
LEVY	FULL	EFFECTIVE	EFFECTIVE	%
DATE	RATE	CLASS I	CLASS II	
November 4, 2014	1.70	1.196686	1.525642	52.83%
November 8, 1983	1.00	0.463782	0.847646	25.45%
March 4, 1980	1.00	0.424487	0.694808	21.72%
Total	3.70	2.084955	3.068096	100.00%

# PCTC TAX VALUATION BY CLASS Assessed Valuation for Tax Year 2023 Collectable Year 2024



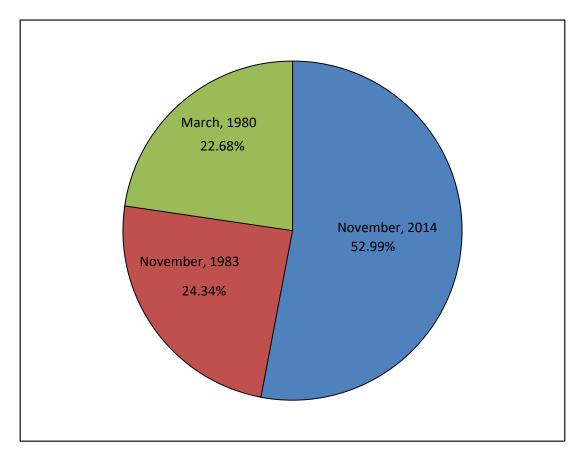
CLASS	DESCRIPTION	VALUATION	%
Class I	Residential & Ag	2,636,364,780	69.63%
Class II	Indus/Commer/PU Real	357,587,990	9.44%
PUPP	Public Utility Pers	792,509,610	20.93%
Total		3,786,462,380	100.00%

### PCTC ESTIMATED REVENUE BY CLASS Assessed Valuation for Tax Year 2023 Collectable Year 2024



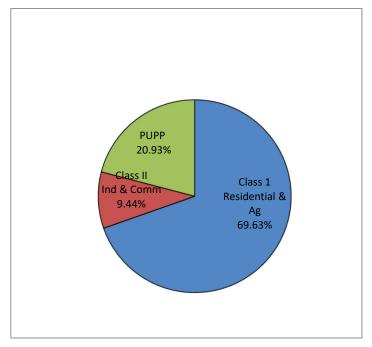
CLASS	DESCRIPTION	REVENUE	%
Class I	Residential & Ag	5,496,702	57.70%
Class II	Indus/Commer/PU Real	1,097,114	11.52%
PUPP	PUPP	2,932,286	30.78%
Total		9,526,102	100.00%

# PCTC ESTIMATED REVENUE BY LEVY TAX YEAR 2023 COLLECTABLE 2024



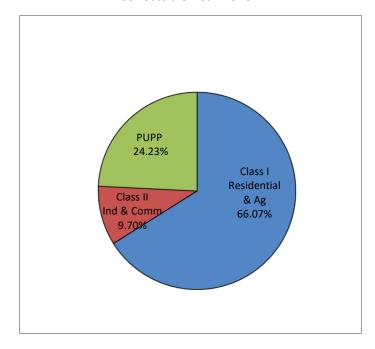
LEVY	REVENUE	%
November 4, 2014	5,047,718	52.99%
November 8, 1983	2,318,316	24.34%
March 4, 1980	2,160,067	22.68%
Total	9,526,102	100.00%

## PCTC TAX VALUATION BY CLASS Assessed Valuation for Tax Year 2023 Collectable Year 2024



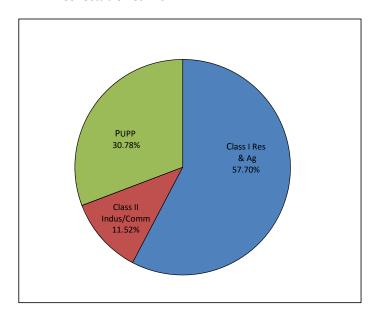
CLASS	DESCRIPTION	VALUATION	%
Class I	Residential & Ag	2,636,364,780	69.63%
Class II	Indus/Commer/PU Real	357,587,990	9.44%
PUPP	Public Utility Pers	792,509,610	20.93%
Total		3,786,462,380	100.00%

## PCTC TAX VALUATION BY CLASS Assessed Valuation for Tax Year 2022 Collectable Year 2023



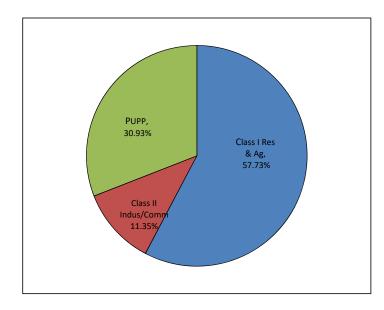
CLASS	DESCRIPTION	VALUATION	%
Class I	Residential & Ag	2,155,220,000	66.07%
Class II	Indus/Commer/PU Real	316,450,070	9.70%
PUPP	Public Utility Pers	790,344,980	24.23%
Total		3,262,015,050	100.00%

#### PCTC ESTIMATED REVENUE BY CLASS Assessed Valuation for Tax Year 2023 Collectable Year 2024



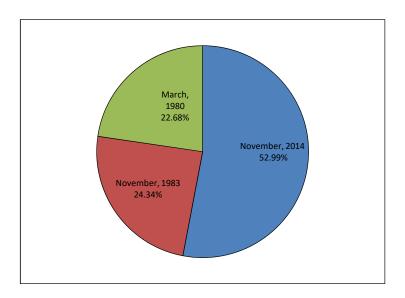
CLASS	DESCRIPTION	REVENUE	%
Class I	Residential & Ag	5,496,702	57.70%
Class II	Indus/Commer/PU Real	1,097,114	11.52%
PUPP	PUPP	2,932,286	30.78%
Total		9,526,102	100.00%

#### PCTC ESTIMATED REVENUE BY CLASS Assessed Valuation for Tax Year 2022 Collectable Year 2023



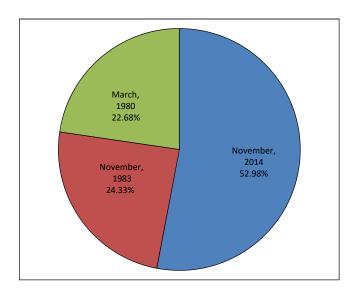
CLASS	DESCRIPTION	REVENUE	%
Class I	Residential & Ag	5,457,834	57.73%
Class II	Indus/Commer/PU Real	1,072,749	11.35%
PUPP	PUPP	2,924,276	30.93%
Total		9,454,859	100.00%

## PCTC ESTIMATED REVENUE BY LEVY TAX YEAR 2023 COLLECTABLE 2024



LEVY	REVENUE	%
November 4, 2014	5,047,718	52.99%
November 8, 1983	2,318,316	24.34%
March 4, 1980	2,160,067	22.68%
Total	9,526,101	100.00%

## PCTC ESTIMATED REVENUE BY LEVY TAX YEAR 2022 COLLECTABLE 2023



LEVY	REVENUE	%
November 4, 2014	5,009,615	52.98%
November 8, 1983	2,300,774	24.33%
March 4, 1980	2,144,470	22.68%
Total	9,454,859	100.00%